

## **Table of Contents**

ntroduction	4
Meeting Standards	5
Life Science	
Jnit 1: Living Things	7
The World of the Living — Separate the Living from the Non-Living — A Walk in the Park — The Life Cycle of a Ladybug — The Creature That Does Not Die — The Stages of Your Life — Match the Parents with Their Children — Passed Down from Your Parents — Word Study	
Jnit 2: Environments	16
A Place to Live and Grow — Animals and Their Habitats — Finding Just the Right Place — Warm and Wet and Full of Life — Some Like It Hot, and Here's Why — When the Weather Turns Cold — What's for Dinner? — The Parts of a Food Chain — It's Gross, It's Green, and It's Alive! — Word Study	
Jnit 3: Insects	26
Insects Are Everywhere! — Finish the Picture — Insect or Not? — Pets, Pests, or Snacks? — A Job for Every Ant — Be as Busy as a Bee —The Deadliest Animal on Earth — Word Study	
Jnit 4: Animals by Water	34
There Are Many Fish (and Other Animals) in the Sea — Water, Water All Around — The Creatures of the Coral Reefs — Colorful Partners — One Feared Fish — There's No Place Like Home — Underwater-Animal Math — Have You Ever Seen a Sea Gorilla? — Delicious, but Deadly — Word Study	
Jnit 5: Animals by Land	14
This Land Is Our Landand Theirs, Too — Getting Around on Land — Mammals and More — All Kinds of Coverings — Which Land Animal Is Which? — Trace the SnakesIf You Dare! — The Trouble with Long Legs — Word Study	
Jnit 6: Animals by Air	52
How Do They Get Up There? — Taking Turns at the Front — Some Birds Cannot Fly — Surprise, These Creatures Can Fly! — Riders on the Wind — The Teeny-Tiny, Backwards-Flying Bird — Birds of a Feather — Word Study	
Jnit 7: Animal Extremes	30
They Come in All Shapes and Sizes — The Long, Slow Life of a Tortoise — The Long and the Short of It — Never Challenge a Cheetah to a Race — Nature's Best Jumpers — Use Your Clues — Can You Make a More Extreme Animal? — Word Study	
Jnit 8: Endangered Animals & Extinct Animals	38
The Problems Animals Can Face — How Animals Become Endangered — The Mystery of the "Terrible Lizards" — The Last Ones of Their Kind — Fossils: Clues About the Past — Which Fossil Did You Find? — Surviving in the Wild — Word Study	
Jnit 9: Plants	76
The Important Lives of Plants — We Need Each Other — The Basic Parts of a Plant — Plant Parts on Our Plates — A Plant's Life — Comparing Apples to Oranges — T-Shirts and Ketchup and So Much More — 'Tis the Season to Lose Leaves — Which of the Three Do You See? — Word Study	

## **Table of Contents** (cont.)



Life Science (cont.)	
Unit 10: The Human Body	. 86
All Systems Go! — Your Hard-Working Heart — Are You in Your Right Mind? — With a Little Help from Your Friend — Three of Each — Making Sense of Your Senses — What Happens in the Blink of an Eye — A Matter of Taste — What Gives You Goose Bumps? — Why Your Foot Takes a Nap — Things That Grow and Grow — Word Study	
Unit 11: Health & Nutrition	. 98
The Importance of Good Health — Nature's Perfect Drink — What's On Your Plate? — Burning Calories — How Much Sleep Do You Need? — An Army on the Inside — Soap + Water = Health — Word Study	
Unit 12: Scientists & Inventors	106
A World Built on Ideas — How Scientists Must Think — Making Some Observations — A Light That Keeps Glowing — Who Invented What? — Failures That Became Successes — Word Study	
Physical Science	
Unit 13: Matter	113
What's the Matter? — States of Matter — As a Matter of Fact — Liquids and Solids — Getting Back in Shape — All Shook Up and Nowhere to Go — Word Study	
Unit 14: Forces & Motion	120
Everything Is in Motion — What's Truly on the Move? — What Goes Up Must Come Down — Red Light, Green Light — The Science of Making Waves — The Push and Pull of Force — The Most Simple of Machines — Word Study	
Unit 15: Energy	128
Our Lives Are Full of Energy — Plugging in to Electricity — Have You Heard About This? — Lightning, Th Thunder — You and Your Shadow — The Color That Keeps You Cooler — Attracted or Not? — Word Stu	
Earth & Space Science	
Unit 16: Space	136
Space, and Everything in It — The Sun and the Planets — Earth's Next-Door Neighbors — Many, Many Moons — Twinkle, Twinkle, Big Star — Stars with Hair? — What Do You See in the Stars? — Word Study	y
Unit 17: Earth	144
The Third Planet from the Sun — A Look Inside Our Planet — A Puzzle Made of Moving Pieces — Our Ever-Changing Earth — All the Days and Years on Earth — What Is in the Air? — Some Facts About Earth — Word Study	
Unit 18: Rocks & Soil	152
Life on a Rocky Planet — The Three Main Kinds of Rock — Rocks That Were Once Liquid — What Rocks Can Do — Why Soil Is So Important — All About Sand — What's That Ring Made Of? — Word Study	S
Unit 19: Weather & Seasons	160
Let's Talk About the Weather — Which Season Do You See? — Different Places, Different Seasons — Today's Rain Has Been Here Before — Reading a Weather Forecast — All Kinds of Clouds — Word Stud	dy
Answer Key	167

## Common Core State Standards



The lessons and activities included in *Daily Warm-Ups: Science, Grade 2* meet one or more of the following Common Core State Standards. (©Copyright 2010. National Governors Association Center for Best Practices and Council of Chief State School Officers. All right reserved.) For more information about the Common Core State Standards, go to <a href="http://www.corestandards.org/">http://www.corestandards.org/</a> or visit <a href="http://www.teachercreated.com/standards/">http://www.teachercreated.com/standards/</a>.

Informational Text Standards		
Key Ideas and Details	Units	
<b>ELA.RI.2.1</b> Ask and answer such questions as <i>who, what, where, when, why</i> , and <i>how</i> to demonstrate understanding of key details in a text.	1–19	
<b>ELA.RI.2.2</b> Identify the main topic of a multiparagraph text as well as the focus of specific paragraphs within the text.	5, 15, 17, 18	
<b>ELA.RI.2.3</b> Describe the connection between a series of historical events, scientific ideas or concepts, or steps in technical procedures in a text.	3, 7, 8, 10, 15, 17, 18	
Craft and Structure	Units	
<b>ELA.RI.2.4</b> Determine the meaning of words and phrases in a text relevant to a <i>grade 2 topic or subject area.</i>	1–19	
<b>ELA.RI.2.6</b> Identify the main purpose of a text, including what the author wants to answer, explain, or describe.	1–19	
Integration of Knowledge and Ideas	Units	
<b>ELA.RI.2.8</b> Describe how reasons support specific points the author makes in a text.	5, 7, 11, 13, 14, 15, 18	
Range of Reading and Level of Text Complexity	Units	
<b>ELA.RI.2.10</b> By the end of the year, read and comprehend informational texts, including history/ social studies, science, and technical texts, in the grades 2–3 text complexity band proficiently, with scaffolding as needed at the high end of the range.	1–19	

Foundational Skills		
Phonics and Word Recognition	Units	
ELA.RF.2.3 Know and apply grade-level phonics and word-analysis skills in decoding words.	1–19	
Fluency	Units	
ELA.RF.2.4 Read with sufficient accuracy and fluency to support comprehension.	1–19	



## Common Core State Standards (cont.)

Writing Standards		
Text Types and Purposes	Units	
<b>ELA.W.2.2</b> Write informative/explanatory texts in which they introduce a topic, use facts and definitions to develop points, and provide a concluding statement or section.	3, 4, 7, 10, 13, 14, 16	
<b>ELA.W.2.3</b> Write narratives in which they recount a well-elaborated event or short sequence of events, include details to describe actions, thoughts, and feelings, use temporal words to signal event order, and provide a sense of closure.	1, 10	
Research to Build and Present Knowledge	Units	
<b>ELA.W.2.8</b> Recall information from experiences or gather information from provided sources to answer a question.	1, 3, 6–8, 10–19	

Language Standards		
Conventions of Standard English	Units	
<b>ELA.L.2.1</b> Demonstrate command of the conventions of standard English grammar and usage when writing or speaking.	1–19	
<b>ELA.L.2.2</b> Demonstrate command of the conventions of standard English capitalization, punctuation, and spelling when writing.	1–19	
Knowledge of Language	Units	
<b>ELA.L.2.3</b> Use knowledge of language and its conventions when writing, speaking, reading, or listening.	1–19	
Vocabulary Acquisition and Use	Units	
<b>ELA.L.2.4</b> Determine or clarify the meaning of unknown and multiple-meaning words and phrases based on grade 2 reading and content, choosing flexibly from a range of strategies.	1–19	
<b>ELA.L.2.5</b> Demonstrate understanding of word relationships and nuances in word meanings.	1–19	



## It's Gross, It's Green, and It's Alive!

Name:	

Have you ever seen something green and furry growing on bread or fruit? That's mold, and you don't want to eat it. Mold is a type of fungus. It's alive, and there is a good reason why it grew on your food.


Mold is just like other living things: it lives and grows best in a certain environment. Here is a story about mold:

Beth wanted to see how mold grew on bread. She used five pieces of bread.

- **Piece 1** was tightly wrapped in plastic and put in a well-lit place.
- Piece 2 was sitting on a dry plate in a dark place.
- **Piece 3** was also sitting on a plate in a dark place. Beth put a few drops of water on it each day.
- Piece 4 was kept in the cold refrigerator.
- Piece 5 was kept in a warm, steamy, dark bathroom.

After a few days, Beth looked at each piece. Pieces 3 and 5 had grown a lot of mold. Piece 2 had grown some mold. Pieces 1 and 4 had not grown any.

**Directions:** Use the clues from the story you just read. Which environments does mold like to grow in? Color in your top four choices. Use a green crayon or pencil.





# Which Land Animal Is Which?

Name:	

Some animals are very much like other animals. You may even hear one called the same name as the other. But they are not exactly alike.

**Directions:** Look at each pair of animals. Use the clue to name the animal that is pictured. Write the animal's name on the line.

### 1. Frog vs. Toad

Frogs need to live near water. Toads do not.

Which animal is this?



#### 2. Snail vs. Slug

Snails have a shell. Slugs do not. Which animal is this?



### 3. Alligator vs. Crocodile

Crocodiles have a tooth sticking out of their mouth. This tooth is covered in an alligator's mouth.

Which animal is this?



#### 4. Turtle vs. Tortoise

Turtles need to live near water. Tortoises do not.

Which animal is on the left?





#### 5. Rat vs. Mouse

A rat is much bigger than a mouse. Which animal is on **top** of the box?





\_\_\_\_\_\_

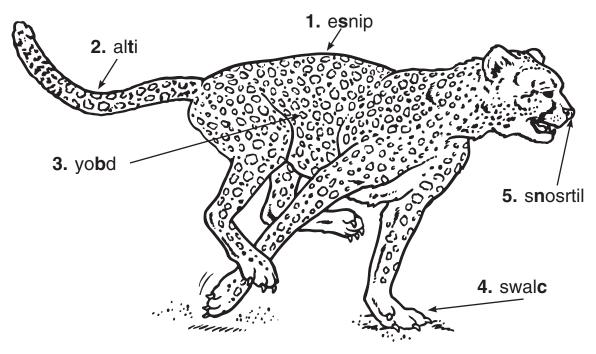
## Never Challenge a Cheetah to a Race

Warm-	<b>Up 57</b>	
	-	

No land animal is faster than the cheetah. It can run up to 70 miles per hour. That's as fast as a car speeding on the freeway! How can a cheetah run so much faster than other animals? It's all about how a cheetah is built.

**Directions:** Look at the picture of the cheetah. The names of her body parts are all scrambled up! Unscramble the letters to name the parts that allow her to run so fast.

**Hint:** The first letter in each word is **darker** than the others.



- 1. The cheetah's \_\_\_\_ is very flexible. It can bend a lot as she runs.
- **2.** The cheetah's \_\_\_\_ \_ \_ \_ is long and flat. This helps her turn suddenly at high speeds.
- 3. The cheetah's \_\_\_\_ \_\_ is light and lean. Her low weight helps her gain speed quickly.
- **4.** The cheetah's \_\_\_\_ \_ \_ \_ \_ always stick out. They give her a great grip on the ground as she runs.
- **5.** Her \_\_\_\_ are large and wide. This helps her breathe in a lot of oxygen as she runs.

# 'Tis the Season to Lose Leaves

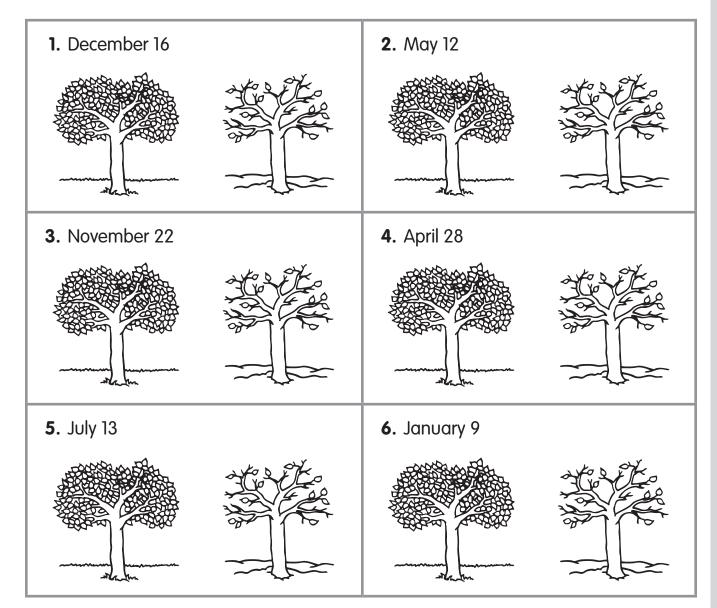
Warm-Up	77
•	

Some trees lose their leaves each season. These trees are called *deciduous* trees. Their leaves start to fall off in the autumn (fall) months. By winter, these trees have almost no leaves.

**Directions:** Think about each date given below. Would that day be in the summer or spring? Or would it be in the winter or fall? Circle the picture that shows how a deciduous tree would most likely look on that day of the year.

#### Remember . . .

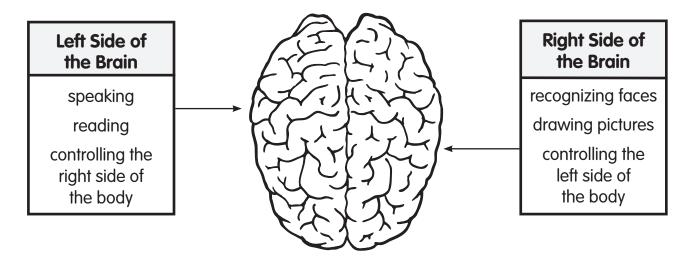
- Trees are full of leaves in the spring and summer.
- Trees are losing their leaves in the winter and fall.





# Are You in Your Right Mind?

The brain is divided into two halves. These halves work together. For some things that you do, however, one half is more active than the other. The diagram below tells the story.



**Directions:** It's time to use your whole brain ... concentrating on one half at a time!

#### On the Left Side

Write about a time outside of school when you needed to talk your way out of a difficult situation.

### On the Right Side

Draw a picture of the difficult situation you just wrote about.